



The Miller Creek School District and Board welcome the community to public meetings. While we have specific representatives from our school community who are members of this Advisory Committee, it is a meeting open to the public. Each meeting, the agenda will include a 15 minutes comment period for members of the public to address the committee.

Community members who wish to make a public comment may complete a comment request form upon arrival at the meeting. Comments will be offered in-person in the order of sign-up with a 2 minute limit per person. Written comments may be submitted to <a href="mailto:budget-lcap-advisory@millercreeksd.org">budget-lcap-advisory@millercreeksd.org</a>. If received before noon on the day of the meeting, copies will be provided to committee members at the meeting. Written comments will not be read aloud at the meeting. Due to time constraints, it is possible not all comments will be heard and written comments will be invited and provided to committee members at the next meeting.



# Budget and LCAP Advisory Committee

December 5, 2023





# INTRODUCTION

Choose a partner, and share your name and your connection to the District and answer these two questions:

- 1. What do you know about the MCSD budget?
- 2. What would you like to know?

When we reconvene with the whole group, please briefly introduce your partner.

#### **AGENDA**

01 Welcome and Introductions

Purpose of Committee, Roles and Norms

Understanding School Budgets

Program ExampleTransportation



## Norms and Meeting Agreements

- . Start and end on time
- 2. Address issues, not individuals
- 3. Active listening, speak one at at time and avoid sidebars
- 4. Stay on task, keep to items on the "floor" at time of discussion
- 5. Be mindful of the needs of the entire district, not a specific site or program
- 6. Recommendations are advisory

#### Purpose & Role of Committee and Members

#### **Advisory Committee's Purpose:**

To make recommendations to the board which work to align program priorities and spending by:

- Understanding the board's goals and the programs and services in place that support the goals
- Understanding the District's budget and expectations for solvency
- Discuss, deliberate, and use consensus protocols to make recommendations

#### **Individual Members Role:**

To bring a broad representation of community voice to the committee's discussion by:

- Studying- encouraged to explore resources and ask questions between meetings
- Engaging with community- clarify committee's work & listen to our partners
- Representing a group of individuals.

## **Meeting Format**

This meeting is open to the public, but participation in the meeting is limited to the members of the committee to ensure representation of our educational patterns.

Members of the public will be given the opportunity to address the committee during a public comment portion as noted on the agenda.

# **End Goal**

At the regular meeting of the School Board on June 11, the Board will hold a public hearing on the proposed 2024-25 District Budget and the 2024-25 Local Control Accountability Plan (LCAP).

THE END GOAL!

#### TIMELINE



Dec. 5, 2023

District Budget and LCAP overview. local funding elements and role of the committee



Feb. 27, 2024

Analysis of possible budget adjustments for related LCAP actions/services and personnel



Jan. 25, 2024

Review of programs, actions and services in the District and associated costs



Mar. 5, 2024

Overview of the 2nd Interim Budget Report and confirm budget adjustment recommendations



Feb. 15. 2024

Review new budget information, and key budget development timeline considerations



Mar. 26, 2024

Review budget recommendations and proposed 2024-25 LCAP Actions and Services for alignment

# Pause for Processing

Turn to a partner and share questions, clarifications, thoughts.

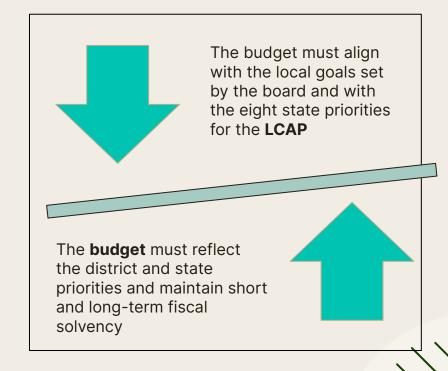


#### Miller Creek School District's Mission

**Found Words Protocol** 

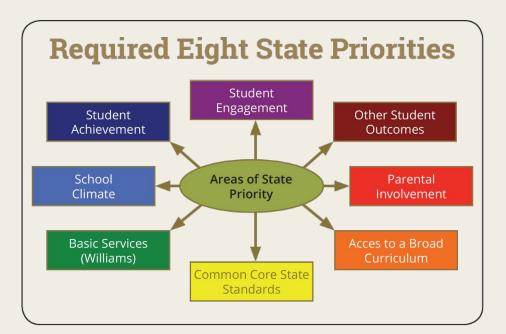
### What is a Budget?

- The budget is a guiding financial plan for meeting Board's goals and objectives for the year.
- The budget is a living, changing document.
- The budget represents the total estimated revenues and the maximum expenditures authorized by Board.
- The budget reflects the LCAP goals and plans



#### What is an LCAP?

- The LCAP is a three-year plan that describes the goals, actions, services, and expenditures to support positive student outcomes that address state and local priorities. The LCAP provides an opportunity for the Miller Creek School District to share their stories of how, what, and why programs and services are selected to meet their local needs.
- This process will produce the first year (2024-25) of a three year plan.



State Priorities Local Priorities: Board Goals

**LCAP** 

#### State and District Alignment

#### Miller Creek School District LCAP Goal Areas

SCHOO/



#### Conditions of Learning

Build the necessary infrastructure that supports access to programs for all students, especially our most vulnerable students.

#### **Board Focus Areas:**

attract, retain, and support an outstanding diverse staff, sustain fiscal solvency and essential infrastructure, rigorous student learning

#### **State Priorities:**

basic services, state standards, course access, expelled youth, foster youth



Increase academic achievement in mathematics and English language arts for all students with a focus on narrowing the achievement gap for English learners, students receiving special education, Hispanic/Latinx, and socioeconomically disadvantaged through best-practices in personalized learning and a multi-tiered system of supports.

#### **Board Focus Areas:**

rigorous student learning, strengthen student connectedness

#### State Priorities:

student achievement, student outcomes



To increase connectedness for students through social emotional learning, campus inclusion, and wellness.


#### **Board Focus Areas:**

strengthen student connectedness, cultivate community engagement to advance and enrich student learning

#### **State Priorities:**

school climate, student engagement, parent involvement


### **Priority Resources**



2024-25
Board Approved
Goals and Priorities



2023-24 LCAP



MCSD Equity Framework Tool

# Pause for Processing

Turn to a partner and share questions, clarifications, thoughts.





## **Driving Factors**



One time COVID funds have been expended



State funding formula is not the same for all districts

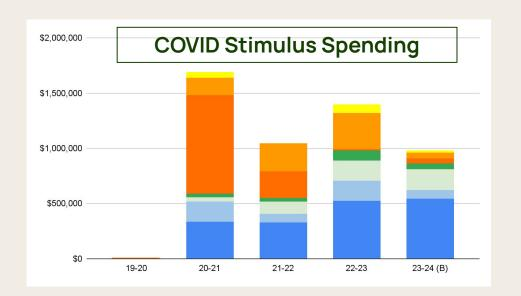


Variable funding model has revenue implications

The District is **NOT** currently "in the red." We are deficit spending and will need to make adjustments for the 24-25 school year to continue to meet the reserve levels required for in the multiyear projection.



#### ONE TIME FUNDS ARE SPENT



- Our budget for the last four years has supported programs and services paid for using one-time COVID funds
- The budget adjustment for 2024-25 is somewhere between 1.1 and 1.5 million



# Marin County Funding Comparisons

State funding formula is not the same for all districts

	P2 ADA			Revenue	Revenue per ADA			Expenditures	Expenditures per	ADA
Novato	6,798.87	1	Bolinas-Stinson	6,330,361	68,326	1	Bolinas-Stinson	6,373,285	68,789	1
Tamalpais	4,537.27	2	Sausalito	13,966,190	46,636	2	Laguna	641,120	42,318	2
SRCS Elem	4,055.66	3	Shoreline	18,723,469	43,166	3	Shoreline	17,967,749	41,424	3
SRCS High	2,501.80	4	Nicasio	1,321,872	40,723	4	Sausalito	11,600,944	38,738	4
Mill Valley	2,241.94	5	Laguna	535,683	35,359	5	Nicasio	1,242,960	38,292	5
Miller Creek	1,724.42	6	Lagunitas	4,936,908	33,183	6	Ross	10,173,876	30,199	6
Ross Valley	1,617.30	7	Ross	10,493,547	31,147	7	Lagunitas	4,117,478	27,675	7
Larkspur	1,196.00	8	Reed	28,465,233	29,825	8	Reed	26,036,969	27,280	8
Kentfield	1,004.14	9	Tamalpais	115,951,201	25,555	9	Tamalpais	112,107,020	24,708	9
Reed	954.42	10	Mill Valley	53,457,311	23,844	10	Mill Valley	50,452,295	22,504	10
Shoreline	433.75	11	SRCS Elem	95,389,837	23,520	11	Kentfield	21,330,213	21,242	11
Ross	336.9	12	Kentfield	22,532,393	22,439	12	SRCS Elem	85,887,847	21,177	12
Sausalito	299.47	13	SRCS High	52,295,425	20,903	13	SRCS High	50,822,707	20,314	13
Lagunitas	148.78	14	Larkspur	24,144,752	20,188	14	Miller Creek	31,932,074	18,518	14
Bolinas-Stinson	92.65	15	Ross Valley	30,545,476	18,887	15	Larkspur	21,852,659	18,271	15
Nicasio	32.46	16	Novato	123,725,807	18,198	16	Ross Valley	28,528,759	17,640	16
Laguna	15.15	17	Miller Creek	30,878,342	17,907	17	Novato	114,542,646	16,847	17

#### **Basic Aid or not Basic Aid?**

#### Dasio Mia di liet

#### **Community Funded, Basic Aid**

- District is entitled to a calculated Entitlement
  - Comprised of property taxes and State Aid

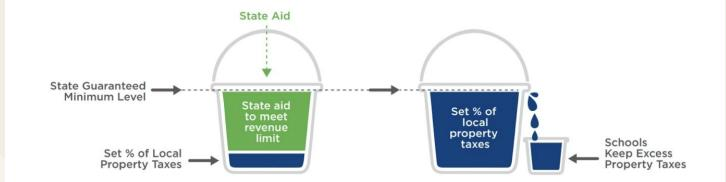
State Funded, Non Basic Aid

When property taxes don't fill the bucket, the State makes up the shortfall with State Aid

- District is entitled to a calculated Entitlement
  - Comprised of property taxes and State Aid
  - If Property taxes fill the bucket, and overflow, the district keeps the overflow \$\$ and doesn't need State Aid



/ariable funding model has revenue implications



# Pause for Processing

Turn to a partner and share questions, clarifications, thoughts.





# Miller Creek Budget

## Budgeting Process Governed by Rules, Regulations, Laws and Policies

- Education Code 33129 requires the district to develop its budget and manage expenditures.
- Budget standards and criteria are adopted by the State Board of Education.
- The Governing Board is responsible for adopting a sound budget that is compatible
  with the district's vision and goals and maintains a reserve that meets or exceeds the
  requirements of law.
- The Board is required hold a public hearing prior to budget adoption.
- Board Policies provide guidance on the budgeting and district operations.





Fiscal Year 2013-7 Grade Level Actual T/K K 252 1 221 2 195 3 189 4 208		2015-16	2040 47								
Grade Level         Actual           T/K         K           K         252           1         221           2         195           3         189           4         208		2015-16	0040.47								
T/K  K 252  1 221  2 195  3 189  4 208			2016-17	2017-18	2018-19	2019-20	2020-21	2021-22	2022-23	2023-24	2023-24
K     252       1     221       2     195       3     189       4     208	ıl Actual	Actual	Actual	Actual	Actual	Actual	Actual	Actual 1/7/22	Actual 1/15/23	Budgeted	Actual 10/20/23
1 221 2 195 3 189 4 208	*25 of K total	16	37	34	54	63			44	55	67
2 195 3 189 4 208	262	204	174	216	211	205	193	178	183	189	155
3 189 4 208	221	235	205	178	211	212	202	198	189	185	188
4 208	219	230	241	213	180	212	202	190	198	192	188
	207	218	233	254	204	179	199	201	195	200	200
	196	197	223	230	247	214	164	181	210	197	198
5 242	212	200	192	226	228	245	203	165	194	212	213
6 235	248	211	216	203	225	245	234	203	181	200	202
7 199	232	250	207	216	207	235	235	231	205	182	185
0 107	202	220	25/	21/	215	21/	220	222	225	206	200
Enrollment 1938	1999	1989	1982	1984	1982	2024	1860	1769	1824	1818	1805
Funding Basic <i>F</i>	Aid LCFF	LCFF	LCFF	Basic Aid	Basic Aid	LCFF	Basic Aid	Basic Aid	LCFF	Basic Aid	Basic Aid
						NOTE: 17 Out of ra	nge TK				

## Revenue Sources: General Fund (\*) \$32.1M

General Purpose LCFF (State)

66%

General Purpose
Dollars

Formula to calculate level of funding, including additional funding for low income students and English Learners Federal

2%

Special Education

Title I, II, II, IV

COVID \$

Other State

10%

Special Education

COVID\$

Local

22%

Parcel Tax

Can Do!

**HSC Donations** 

Lease Fund Transfer

## Expenditures: General Fund (\*) \$33.2M

**Employees** 

77%

Credential staff (Certificated)

Non credential staff (Classified)

Benefits (about 45%)

**Supplies** 

3%

Books

Curriculum

Supplies

Services

16%

Utilities

Outside Services (Special Ed providers for example) **Transfers** 

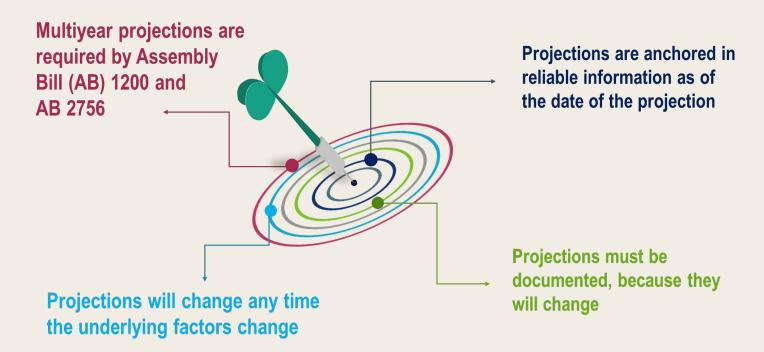
4%

Special Ed services from Marin County Office of Education (MCOE)

(\*) 2023-24 Preliminary 1st Interim

### Multi Year Projections aka MYP

School Districts are required to prepare a budget and multi year projections for the current school year and two subsequent years, using multiple assumptions for the current and out years.



# 2023-24 Multi Year Projection

(Draft for 1st Interim)

	2023-24	2024-25	2025-26
Revenue	\$32,129,000	\$31,172,000	\$32,044,000
Expenditures	\$33,213,000	\$32,967,000	\$33,227,000
Net	-\$1,084,000	-\$1,795,000	-\$1,183,000
Ending Balance	\$6,078,000	\$4,284,000	\$3,101,000



# **End Goal**

At the regular meeting of the School Board on June 11, the Board will hold a public on the proposed 2024-25 District Budget and the 2024-25 Local Control Accountability Plan (LCAP).



Based on the use of one time funds, our current level of funding, and the requirement to have adequate reserves, the District will not have the funding to continue the current level of LCAP actions and services moving into the 2024-25 school year.

# Pause for Processing

Turn to a partner and share questions, clarifications, thoughts.







# **Program Example**

A Changing Transportation Model



The Miller Creek School District and Board welcome the community to public meetings. While we have specific representatives from our school community who are members of this Advisory Committee, it is a meeting open to the public. Each meeting, the agenda will include a 15 minutes comment period for members of the public to address the committee.

Community members who wish to make a public comment may complete a comment request form upon arrival at the meeting. Comments will be offered in-person in the order of sign-up with a 2 minute limit per person. Written comments may be submitted to <a href="mailto:budget-lcap-advisory@millercreeksd.org">budget-lcap-advisory@millercreeksd.org</a>. If received before noon on the day of the meeting, copies will be provided to committee members at the meeting. Written comments will not be read aloud at the meeting. Due to time constraints, it is possible not all comments will be heard and written comments will be invited and provided to committee members at the next meeting.

### Group Reflection and Feedback



In groups of 4, discuss the following questions.

One person please record the notes.

- 1. What did you learn today?
- 2. How would you describe your role? And the role of the committee?
- 3. Are there areas/topics about which you would like more information?

## Committee Preparation January

For more budget information, attend the Board Meeting on Dec. 12.

As you engage with your study, feel free to mail your questions to:

<u>budget-lcap-advisory@miller</u>

<u>creeksd.org</u>

Review the resources in your binder to deepen your understanding and knowledge

Engage with our community's learning partners

# Thank You

# School Budget Terms

During the work of this committee, the terms below will be referenced frequently.

Budget vs. Actual	The difference between your static budget and the actual figures for your
budget vs. Actual	company's income and expenses
Unrestricted vs. Restricted	Unrestricted general purpose funds that may be spent for any purpose, and
Onrestricted vs. Restricted	restricted funds earmarked for special programs and purposes
	Ongoing dollars are those that continue over time; one-time money can only be
One time funding vs. ongoing funding	received and spent once such as block grants. Fund balances are an example of
	one-time money.
	Classified staff consists of school employees that do not need certification or
Certificated vs. Classified	licensure to be qualified for the job. Meanwhile, certified staff must have
	certificate or credential.
Average Daily Attendance (ADA)	ADA is the total number of days of student attendance divided by the total number
Avorago Bany Accordance (ABA)	of days taught, and is used for a variety of funding purposes.
	The General Fund is the chief operating fund of the school district. It is used to
General Fund vs. Other Funds	account for all financial resources except those accounted for and reported in
	another fund. A district may have only one general fund.
LCFF Formula/Calculator	Local Control Funding Formula (LCFF)
Lott Formala, odlodiator	LCFF is a state-level funding allocation formula.
	Community funded or "basic aid" districts, fund their revenue limit entirely through
LCFF Funding vs Community Funding	property taxes and receive no general purpose state aid. They also retain any
	excess property taxes within their district.

#### **District Vision**

#### **Mission Statement**

The mission of the Miller Creek School District is to provide a kindergarten through eighth grade system of education which will graduate students with the necessary skills, knowledge and attitudes to live rewarding and productive lives in a rapidly changing world. This entails a solid and broad based academic foundation, an appreciation of the arts, respect and tolerance of individual and cultural differences and an understanding of the importance of personal and civic responsibility. The Miller Creek School District shall challenge students to achieve the highest standards possible. Individual excellence, not adequacy, shall be the standard for student achievement. In fulfilling this mission, the goal of the Miller Creek School District is to produce students who become productive and contributing citizens of their community, their country and the world.

#### **Equity Statement**

The Miller Creek School District believes diversity is an asset, values every student, and is committed to building communities where students thrive. In order to do so, we must recognize systemic disparities in opportunities and outcomes and dedicate resources to address those disparities.

#### The Miller Creek School District:

- Raises equity consciousness of staff, students, parents, and community members so that we examine biases and eliminate inequitable practices.
- Uses equity-minded pedagogy and assessments to ensure individual student growth and accelerate the growth of students who have been historically underserved through commitment of resources.
- Uses equity-minded practices when making decisions, approving policy, hiring personnel, and developing and evaluating programs.