Miller Creek School District

LCAP Advisory Council April 14, 2022

Welcome!

Building Community

On a scale of dog, where are you today?

In the chat box, please write your name, school site, and your cat number.





Agenda Review

- Connecting to LAC Meeting #2
- LCAP Update
- LCAP Monitoring
 - Youth Truth Survey Results
- Public Comment



LCAP - What is it?



The LCAP is a three-year plan that describes the goals, actions, services, and expenditures to support positive student outcomes that address state and local priorities. The LCAP provides an opportunity for local educational agencies (LEAs) to share their stories of how, what, and why programs and services are selected to meet their local needs.

Role of the LCAP Advisory Council

Review & Comment

Engagement- Staff & Families Together!

Feedback

- Focus on the 8 state priorities
 - Focus on areas of need
 - Focus student groups



Stakeholder Timeline: Who else is involved?

How do we engage stakeholders?

Staff meetings / SLT School Site Council Local Surveys (student, staff, parents) California Healthy Kids Survey **Academic Assessments** DELAC / SELAC Committees (Equity, Curriculum) Community Forum

Essential Ouestion:

Are we creating opportunities to hear from diverse voices?

Miller Creek School District

2021-22 LCAP Stakeholder Engagement Timeline

Board of Education

June



January **BOE**: District Goals **Budget Workshop**

February **Engagement Surveys** IAC

June 7

March DELAC

April Site Sessions LAC Community Forum Equity Working Group

Present LCAP to Board of Educators and open to public comment.

May IAC Board of Education Public Comment

lune

Month Event Purpose & Action Date LCAP Advisory Council (LAC) Review broad goals and actions and services that support them and stakeholder November November 4 engagement. Board of Education January 11 Adoption of district goals January Budget Workshop January 28 General update on district finances and first look at Governor's budget proposal. Student, Family, Staff Survey February Administer survey to parents, staff, and students. February LCAP Advisory Council (LAC) February 3 March DFI AC March 3 Look at actions and services for English Learners. April Site Leadership Sessions April Visit site based leadership teams. LCAP Advisory Council (LAC) April 14 Revist broad goals and survey results. Diversity, Equity, & Inclusion April 19 Revist broad goals and survey results. Committee Community Forum Stakeholder engagement by area of interest. April 27 May Budget Workshop May 24 Spring update on district and state finances and LCAP crosswalk

Miller Creek School District LCAP Goal Areas



Conditions of Learning

Build the necessary infrastructure that supports access to programs for all students, especially our most vulnerable students.

Board Focus Areas:

attract, retain, and support an outstanding diverse staff, sustain fiscal solvency and essential infrastructure, rigorous student learning

State Priorities:

basic services, state standards, course access, expelled youth, foster youth



Student Outcomes

Increase academic achievement in mathematics and English language arts for all students with a focus on narrowing the achievement gap for English learners, students receiving special education, Hispanic/Latinx, and socioeconomically disadvantaged through best-practices in personalized learning and a multi-tiered system of supports.

Board Focus Areas:

rigorous student learning, strengthen student connectedness

State Priorities:

student achievement, student outcomes



Engagement

To increase connectedness for students through social emotional learning, campus inclusion, and wellness.

Board Focus Areas:

strengthen student connectedness, cultivate community engagement to advance and enrich student learning

State Priorities:

school climate, student engagement, parent involvement

LCAP Fiscal Monitoring

Goal 3:

\$1,142,580

\$21,308,170

| Budgeted Cost of Actions/Services | of 12/16/21 | 3/30/22 |
|-----------------------------------|--------------|--------------|
| Goal 1: | Goal 1: | Goal 1: |
| \$19,011,957 | \$18,806,674 | \$19,265,203 |
| Goal 2: | Goal 2: | Goal 2: |
| \$1,153,633 | \$1,014,664 | \$1,461,602 |

Goal 3:

\$ 1,212,270

Goal 3:

\$ 742,998

LCAP Monitoring: Programs of Interest K-5 Intervention / RtI: LCAP Monitoring

First Grade: Students not at benchmark according to F&P Benchmark Assessment that engaged in at least 6 weeks of LLI intervention.

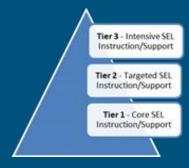
Expected growth from November -March: 2 levels

Average district growth: 3.62 levels

Second Grade: Students not at benchmark according to F&P Benchmark Assessment that engaged in at least 6 weeks of LLI intervention.

Expected growth from November -March: 1 level

Average district growth: 4.86 levels





Miller Creek School District

Student, Family, Staff Survey Data

April 2022





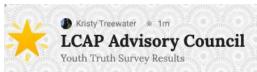
Epiphanies. Questions. Feedback.











I liked... I learned... I wonder... I suggest... i ADD SECTION

+ / · 32 % - 32 % - 32 % - 32 % - 32 % - 32 % - 32 % - 32 % - 32 % - 32 % - 32 % - 32 % - 32 % - 32 % - 32 % - 32 % - 32 % - 32 % - 32 % - 32 % - 32 % - 32 % - 32 % - 32 % - 32 % - 32 % - 32 % - 32 % - 32 % - 32 % - 32 % - 32 % - 32 % - 32 % - 32 % - 32 % - 32 % - 32 % - 32 % - 32 % - 32 % - 32 % - 32 % - 32 % - 32 % - 32 % - 32 % - 32 % - 32 % - 32 % - 32 % - 32 % - 32 % - 32 % - 32 % - 32 % - 32 % - 32 % - 32 % - 32 % - 32 % - 32 % - 32 % - 32 % - 32 % - 32 % - 32 % - 32 % - 32 % - 32 % - 32 % - 32 % - 32 % - 32 % - 32 % - 32 % - 32 % - 32 % - 32 % - 32 % - 32 % - 32 % - 32 % - 32 % - 32 % - 32 % - 32 % - 32 % - 32 % - 32 % - 32 % - 32 % - 32 % - 32 % - 32 % - 32 % - 32 % - 32 % - 32 % - 32 % - 32 % - 32 % - 32 % - 32 % - 32 % - 32 % - 32 % - 32 % - 32 % - 32 % - 32 % - 32 % - 32 % - 32 % - 32 % - 32 % - 32 % - 32 % - 32 % - 32 % - 32 % - 32 % - 32 % - 32 % - 32 % - 32 % - 32 % - 32 % - 32 % - 32 % - 32 % - 32 % - 32 % - 32 % - 32 % - 32 % - 32 % - 32 % - 32 % - 32 % - 32 % - 32 % - 32 % - 32 % - 32 % - 32 % - 32 % - 32 % - 32 % - 32 % - 32 % - 32 % - 32 % - 32 % - 32 % - 32 % - 32 % - 32 % - 32 % - 32 % - 32 % - 32 % - 32 % - 32 % - 32 % - 32 % - 32 % - 32 % - 32 % - 32 % - 32 % - 32 % - 32 % - 32 % - 32 % - 32 % - 32 % - 32 % - 32 % - 32 % - 32 % - 32 % - 32 % - 32 % - 32 % - 32 % - 32 % - 32 % - 32 % - 32 % - 32 % - 32 % - 32 % - 32 % - 32 % - 32 % - 32 % - 32 % - 32 % - 32 % - 32 % - 32 % - 32 % - 32 % - 32 % - 32 % - 32 % - 32 % - 32 % - 32 % - 32 % - 32 % - 32 % - 32 % - 32 % - 32 % - 32 % - 32 % - 32 % - 32 % - 32 % - 32 % - 32 % - 32 % - 32 % - 32 % - 32 % - 32 % - 32 % - 32 % - 32 % - 32 % - 32 % - 32 % - 32 % - 32 % - 32 % - 32 % - 32 % - 32 % - 32 % - 32 % - 32 % - 32 % - 32 % - 32 % - 32 % - 32 % - 32 % - 32 % - 32 % - 32 % - 32 % - 32 % - 32 % - 32 % - 32 % - 32 % - 32 % - 32 % - 32 % - 32 % - 32 % - 32 % - 32 % - 32 % - 32 % - 32 % - 32 % - 32 % - 32 % - 32 % - 32 % - 32 % - 32 % - 32 % - 32 % - 32 % - 32 % - 32 % - 32 % - 32 % - 32 % - 32 % - 32 % - 32 % - 32 % - 32 % - 32 % - 32 % - 32 % - 32



Why gather feedback?







Who did we hear from?

We heard from over 2,419 Community Members

- 169 staff about perceptions of their school
- •1054 parents and guardians about their child's school
- •1196 students about their school and classroom experience





What were the core themes of the surveys?

STUDENT

- **✓** Engagement
- ✓ Culture
- **✓** Relationships
- ✓ Academic Challenge
- **✓** Health & Well-Being
- **✓** Belonging & Peer Collaboration

FAMILY

- **✓** Engagement
- ✓ Culture
- **✓** Relationships
- ✓ Communication & Feedback
- ✓ School Safety
- **✓** Resources

STAFF

- **✓** Engagement
- Culture
- **✓** Relationships
- ✓ Professional Development & Support

Themes



| Academic Challenge Summary Measure | This summary measure describes the degree to which students feel their learning is challenging and relevant. | |
|-------------------------------------------------------|---------------------------------------------------------------------------------------------------------------------------------------------------------------------------------------------------------------------------------------------------------------------------------------------|--|
| Engagement Summary Measure | This summary measure describes the degree to which students perceive high expectations and feel engaged with their school and their education. | |
| | This summary measure describes the degree to which staff and families feel engaged in their work and empowered to influence their schools. | |
| Culture Summary Measure | This summary measure describes the degree to which students experience an orderly, respectful classroom environment. | |
| | This summary measure describes the degree to which staff believe that their school fosters a culture of shared vision, respect, and effective communication. | |
| | This summary measure describes the degree to which families believe their school fosters shared goals, respect, fairness, and diversity. | |
| Belonging Summary Measure | This summary measure describes the degree to which students feel welcome at their school. | |
| Professional Development & Support Summary Measure | This summary measure describes the degree to which staff receive meaningful feedback, have opportunities to grow professionally and feel supported in their work. | |
| Relationships Summary Measure | This summary measure describes the degree to which students have strong, supportive relationships with their teachers. This summary measure describes the degree to which staff and families experience positive relationships in their school based on respect, care and approachability. | |

Themes



| School Safety | This summary measure describes the degree to which staff feel the school is a safe learning environment. This summary measure describes the degree to which families believe that their school is a safe place for students. |
|---------------------------------------------|-------------------------------------------------------------------------------------------------------------------------------------------------------------------------------------------------------------------------------|
| Communication & Feedback Summary Measure | This summary measure describes the degree to which there are open and effective lines of communication between families and schools. |
| Resources Summary Measure | This summary measure describes the degree to which families believe that their school deploys the necessary resources to support students. |

Highest Themes



| | Students | Families | Staff |
|------------------|----------------------------------------------------------------------------|----------------------------------------------------------------------|-------------------------------------------------------|
| Lucas Valley | CultureRelationships | RelationshipsCulture | RelationshipsSchool Safety |
| Mary E. Silveira | EngagementCulture | CultureSchool Safety | School SafetyRelationships |
| Miller Creek MS | Belonging & Peer CollaborationRelationships | Communication & FeedbackRelationships | PD and SupportEngagement |
| Vallecito | BelongingCulture | CultureRelationships | EngagementRelationships |
| MCSD | CultureBelonging | RelationshipsCulture | RelationshipsSchool Safety |

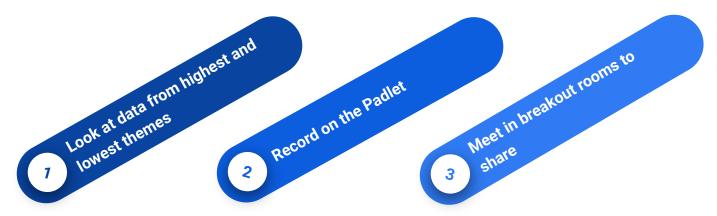
Lowest Themes



| | Students | Families | Staff |
|------------------|---------------------------------------------------------------|------------------------------------------------------------------|--------------------------------------------------------|
| Lucas Valley | Academic ChallengeEngagement | Communication & FeedbackResources | EngagementCulture |
| Mary E. Silveira | Instructional MethodsRelationships | ResourcesCommunication & Feedback | PD and SupportEngagement |
| Miller Creek MS | Academic ChallengeEngagement | EngagementResources | School SafetyCulture |
| Vallecito | EngagementAcademic Challenge | Communication & FeedbackResources | School SafetyPD and Support |
| MCSD | EngagementAcademic Challenge | Communication & FeedbackResources | EngagementPD and Support |



Process









"My class makes me think about many ways such as if I try to do it this way, my classmate would counter my way and introduce me to a different way of thinking making me see it in a different perspective."

- Lucas Valley 5th Grader





"I interact with the teachers, staff and administrators on a regular basis and I am continually met by friendly, caring people. I also have the opportunity to see how they interact with students and I'm continually impressed by their compassion."

-Vallecito Kindergarten Parent





"When I joined Miller Creek, my team instantly helped me feel a sense of belonging. Many staff members make a point of eating lunch together. It helps to feel like I work with friends and not just coworkers. I also appreciate Ms. Tate's feedback. She helps me grow as an educator, which makes me feel respected."

Teacher, Miller Creek Middle School





"My teacher really like me to try hard and my best. My teacher cares about me and explains stuff to me if I am having trouble. When I was having trouble with my long division he helped me one on one and now I am doing fine. MY TEACHER IS AMAZING!!"

- MES, Student

Community LCAP Forum

- April 27th via Zoom
 - o Facilitated breakout rooms by topic

Public Comment

Miller Creek School District

LCAP Advisory Council April 14, 2022

